





Pictures are for illustration purposes only. Actual units may differ. Terms & conditions apply.

Rediscovering happiness.

Every new detail in the new Santa Fe, both visible and hidden, is geared towards one goal: family. Rediscover your family's happiness with upscale designs that brighten up daily routines, interior spaces big enough to accommodate all types of lifestyles and advanced technology that keeps everyone safe at all times. Stay focused on your family's happiness. Santa Fe will do the rest.





Making every day upscale.

Santa Fe's wide, distinctive grille merges seamlessly with the main headlamps while dynamic side proportions lead to the rear lamps, delicately wrapped around the edges of the vehicle. Santa Fe's perfectly-balanced stance will ensure an unrivaled presence on the road, helping you make every moment of your day brilliant.



Full LED projection headlamp



Radiator grille



LED Rear combination lamps



Roof rack (Aluminum)*



 $Pictures\ are\ for\ illustration\ purposes\ only.\ Actual\ units\ may\ differ.\ Terms\ \&\ conditions\ apply.$



Pictures are for illustration purposes only. Actual units may differ. Terms & conditions apply.

Making every day comfortable.

Santa Fe's interior isn't just bigger – it's filled with more thoughtfulness for the entire family. The high center console's soft and plush leather surface offers the comfort of an armchair the moment you sit down, while the neatly-aligned buttons allow hassle-free control of various functions. The state-of-the-art digital cluster and LCD screen are visually attractive to watch as they provide you with meticulous care while you drive.



Bridge-type high console & Shift-By-Wire Automatic Transmission



12.3" Full digital LCD cluster*



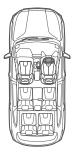
8" Display & personal profile



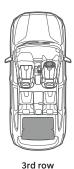
Wireless smartphone charging system

The perfect family car.

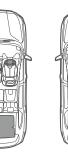
Don't worry about extra family members or distances with the Santa Fe. A wide choice of seat variations and convenient features will accommodate everyone, everywhere. A simple button is all it takes to fold and slide the second row seats forward for easier access to the third row seats, while Santa Fe's new platform and layout design provides more room in the second row and cargo area, ensuring a comfortable journey for all. When both hands are full, thoughtful details like the Smart Power Tailgate will take a load off your shoulders.



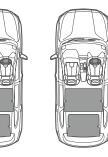




3rd row 3rd row folded folded and 2nd row folded 40%



3rd row folded and 2nd row folded 60%



2nd and 3rd row folded



2nd and 3rd row seats & space






Smart Power Tailgate*



Pictures are for illustration purposes only. Actual units may differ. Terms & conditions apply.



Pictures are for illustration purposes only. Actual units may differ. Terms & conditions apply.

Diverse power options controlled easily.

Santa Fe's powerful driving performance boasts not only eye-catching numbers, but a wide range of options such as dynamic or comfortable driving, depending on the road conditions. Santa Fe also automatically recognizes the core driving tendencies of different family members, offering optimal driving modes for each driver.

1.6 Gamma II T-GDI Hybrid Engine

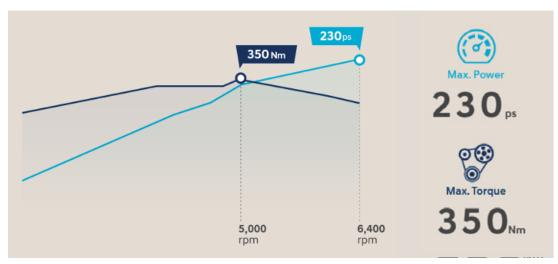
Maximum power PS/ 5,500rpm

265 Maximum torque Nm/ 1,500 - 4500rpm

2.2 CRDi Diesel Engine

202 Maximum power PS/ 3,800rpm

440 Maximum torque Nm/ 1,750 - 2,750rpm



Combined system output (1.6 T-GDi Hybrid)

In order to achieve optimal hybrid performance as an SUV, an exclusive TMED (Transmission Mounted Electric Device) type is applied to the Santa Fe. This enhances the output power and performance of the electric motor, which produces a maximum power of 44.2kW and a maximum torque of 264Nm.





Drive mode

Simply turn knob to select the mode that suits you best: COMFORT for everyday driving, ECO for optimal fuel efficiency, SPORT for quicker acceleration, or SMART which automatically adjusts gear shift intervals based on recent driving patterns.

Defy expectations.

Equipped with diverse driving capabilities and a new platform that provides a spacious interior, the new Santa Fe's power and flexibility make it a family SUV ready for any situation. Features such as its AWD system, which optimally distributes power to the front and rear wheels depending on the driving conditions, and enhanced cargo space and leg room in the second and third rows will ensure a comfortable ride for any journey.



All-Wheel Drive*

This system automatically senses slippery or unstable driving conditions that even the driver may not detect and proactively balances power between the front and rear wheels to ensure stability at all times.

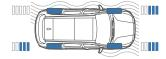
Highway Cruise



Cornering



Slippery Road



New Body Platform

A new, next-generation platform has been applied to the Santa Fe, maximizing vehicle stability and creating more cargo space and legroom in the second and third rows. The new platform also brings with it significant improvements in collision safety, thanks to the increased usage of Advanced High-Strength Steel and hot stamping.

2nd Row Leg Room (7seats)

1,040mm

3rd Row Leg Room

746mm

Cargo Capacity (7seats, 3rd row folded)

max 782l





 ${\bf Pictures\ are\ for\ illustration\ purposes\ only.\ Actual\ units\ may\ differ.\ Terms\ \&\ conditions\ apply.}$


Hyundai SmartSense™.

Being prepared involves detailed and meticulous care. Santa Fe's Advanced Driver Assistance System considers the various conditions a driver might unexpectedly face to undertake complex decisions or minimize mistakes.




Forward Collision-Avoidance Assist (FCA, junction turning)
This function warns the driver when a forward collision risk
is detected, such as with a pedestrian, cyclist or vehicle that
suddenly slows down or stops ahead. If the risk of collision
continues to increase after the warning, it automatically assists
with emergency braking. The same applies to collision risks with

oncoming vehicles while turning right at an intersection.




Blind-Spot Collision-Avoidance Assist (BCA)

When operating the turn signals to change lanes, if there is a risk of collision with a rear side vehicle, the function provides a warning. If the collision risk increases even after the warning, the function automatically controls the vehicle to help avoid a collision. If there is a risk of collision with a rear side vehicle while exiting a parallel parking spot, the function automatically assists with emergency braking.



Safe Exit Assist (SEA)

This function provides a warning if a vehicle approaching from the rear side is detected as the occupant opens the door to exit the vehicle. If you attempt to deactivate the child safety lock in such situations, SEA will override you to keep the rear doors closed.



Rear Cross-Traffic Collision-Avoidance Assist (RCCA)

This function warms the driver if a collision risk is detected

This function warns the driver if a collision risk is detected from the left or right side of the vehicle while reversing. If the risk increases even after the warning, RCCA helps to stop the vehicle.




Lane Following Assist (LFA)

The front camera tracks lane markers and helps keep the vehicle safe in the middle of the lane.

Lane Keeping Assist (LKA)

The front view camera detects lane markings (by the roadside) to monitor the vehicle's position in its starting lane. The system will warn the driver when the car leaves the roadside, without using the turn signal and automatically steer the wheel to prevent it from diverting from its current lane.



High Beam Assist (HBA)

Scans the road ahead for oncoming headlights, then automatically adjusts your headlamp range, switching between high and low beam as necessary.



Rear Occupant Alert (ROA)

This standard feature can sounds an alert to remind of rear seat occupants when exiting the vehicle.

Exterior colours









Jet Black

Snowflake White Pearl

Meteor Grey

Stormy Sea

Interior colours





Black One-tone Interior







Wheelbase - 2,765

Overall Length - 4,785





Rear Wheel Tread - 1,647

Pictures are for illustration purposes only. Actual units may differ. Terms & conditions apply.

Specifications

Туре	1.6L Turbo Hybrid Plus	1.6L Turbo Hybrid Max	2.2L Turbo Diesel Max	
Drivetrain				
Engine	1.6 Gamma-II	T-GDi Hybrid	2.2 CRDi	
Displacement (cc)		598	2,151	
Bore x Stroke (mm)	75.6	x 89	83 x 99.4	
Compression Ratio	10.	.5:1	16:1	
Max Power (PS/rpm)		5,500	202 @ 3800	
Max Torque (Nm/rpm)		00 ~ 4,500	440 / 1,750 ~ 2,750	
Max Speed (km/h)		85	205	
Acceleration (0-100km/h) (sec)		1.9	9.4	
Transmission	6-Speed Automatic		8-Speed DCT	
Drive System	2 Wheel Drive (FWD)		4 Wheel Drive (HTRAC)	
Electric Motor	2 Wileel D	nive (FWD)	4 Wileer Brive (Fill (AG)	
Motor type	Darmanant Magnet Cun	chronous Motor (PMSM)		
Configuration				
•		Electric Device (TMED)	-	
Maximum power (kW / Ps)		2 / 60	-	
Maximum torque (Nm)	264 @ 1,	600 RPM	-	
Combined System Output				
Maximum power (kW / Ps)		5,500 RPM	-	
Maximum torque (Nm)	350 @ 1,000	0-4,500 RPM	-	
Dimension				
O.A.L (mm)		4,785		
O.A.W (mm)		1,900		
O.A.H (mm)	1,685 (1,710 with Roof Rack)			
Wheelbase (mm)	2,765			
Ground Clearance (mm)	176		206	
Fuel Tank Capacity (ℓ)	67			
Suspension				
Front		MacPherson Strut		
Rear	Multi Link			
Brakes				
Front Brake Type		Ventilated Disc 17"		
Rear Brake Type	Ventilated Disc 17"			
Electronic Parking Brake	Equipped with Auto Hold			
Wheels & Tyres		Equipped Will Auto Hold		
Wheels	Alloy 17"	Alloy 19"	Alloy 20"	
Tyres	235 / 65 R17	235 / 55 R19	255 / 45 R20	
Spare Tyre	Full Size Alloy (235/65 R17)	Full Size Alloy (235/55 R19)	Tyre Mobility Kit	
Safety & Security	Full Size Alloy (233/03 KI7)	Full Size Alloy (233/33 Ki9)	Tyre Wobility Rit	
Airbag		-		
Anti-lock Braking System (ABS)	6			
* ' '	•			
Brake Assist System (LKA)	•			
Electronic Stability Control (ESC)	•			
Multi Collision Brake (MCB)	•			
Hill-Start Assist Control (HAC)	•			
Downhill Brake Control (DBC)	•			
Power Child Lock		•		
Parking Assist System	Front & Rear			
ISOFIX	1-Fro	ont Passenger & 2-Second Row S	Seats	
Hyundai SmartSense™				
Cruise Control (CC)		Smart Cruise Control (SCC)		
Blind-Spot Collision Warning (BCW)	•			
Blind-Spot Collision-Avoidance Assist (BCA)	•			
Driver Attention Warning (DAW)	•			
Forward Collision-Avoidance Assist (FCA)	•			
High Beam Assist (HBA)	•			
Lane Following Assist (LFA)	•			
Lane Keeping Assist (LKA)	•			
Leading Vehicle Departure Alert (LVDA)		•		
Rear Cross Traffic Collision-Avoidance Assist (RCCA)	·			
Rear Occupant Alert (ROA)	•			
Safe Exit Warning (SEW)		•		
Jaie Lait Walling (JEW)		•		
Blind-Spot View Monitor (BVM)	_		•	

Туре	1.6L Turbo Hybrid Plus	1.6L Turbo Hybrid Max	2.2L Turbo Diesel Max	
Steering				
Steering Type	Column T	Column Type (MDPS) Rack & Pinion (MDPS)		
Tilt & Telescopic	Column	Manual		
Exterior		ividitadi		
Headlamps	LED Multi MFR	Bi Function I	ED Projection	
Tail lamps	LED Multi MFR Bi Function LED Projection Bulb LED			
LED Daytime Running Light	Duib	•		
Roof Rack (Aluminum)	_		•	
Radiator Grille	Non-Painted			
Bumper Moulding		Dark Chrome Coating Chrome		
Skid Plate	Bright Colour	Chrome		
	Natural	Chrome Coating		
Door Garnish	Black Paint			
Door Handle	Body	Colour	Chrome	
Interior				
Seat Material		Leather		
Seat Adjustment	Power Seat	Power Seat (Driver & Passenger)		
	(Driver & Passenger)	w/ Integrated Memory (Driver)	(Driver & Passenger)	
Heated Front Seats (3-Stage)		•	-	
Ventilated Front Seats (3-Stage)	-	•	-	
Power Cushion Extension	-	Driver Seat Only	-	
Walk-In Device for Rear Seat		•		
2nd Row Remote Seat Folding		•		
2nd Row Seat Operation	60:40 Split Folding & Dive for 3 Passengers			
3rd Row Seat Operation	50:50 Split Folding for 2 Passengers			
Leather Steering Wheel	Leather			
Instrument Cluster	Supervision 4.25 inch TFT LCD	Full Digital 12.	3 inch TFT LCD	
	+ Rheostat			
Ambient Lighting	-	- •		
Door Scuff	Standard	Del	luxe	
Leatherette Crash Pad	Staridard -			
Headlining	Standard Cloth	Deluv	e Cloth	
Power Window	Standard Cloth Deluxe Cloth Driver, Passenger & Rear			
Cargo Space- VDA (ℓ)				
Multimedia System		634 (Seat-up) / 2,396 (Folded)		
-	Oli Taraharan Sala Marian		M. W. L. B Mr	
Audio System & Connectivity	8" Touchscreen with Wireless Android Auto & Apple CarPlay with Voice Recognition			
Speakers		4 Speakers + 2 Tweeters		
Steering Wheel Audio Control		•		
Bluetooth Connectivity with Voice Recognition	on	•		
Comfort & Convenience				
Smart Key with Push Start Button		•		
Shift-By-Wire (SBW)		•		
Paddle Shift	•			
Tyre Pressure Monitoring System (TPMS)	•			
Electronic Chromic Mirror (ECM)	•			
Wireless Charging		•		
A/C Inverter (220V)		•	-	
Auto Wiper		•		
Power Tailgate	-		•	
Head-Up Display	-		•	
Drive Mode Select	Eco. Normal	, Sport, Smart	Eco, Normal, Sport, Smart +	
			Terrain Mode (Snow, Mud, Sar	
Parking Camera	Rear View Monitor	Surround V	liew Monitor	
	with Dynamic Parking Guidance			
Rear Window Curtain (Manual)	With Dynamic Farking Suldance	_		
Power Outlet		2 (Contar Consolo Luggaras Sida)		
USB Port	2 (Center Console, Luggage Side)			
Navigation	5 (1 x Connectivity; 4 x Charging)			
Navigation Air Conditioner	Waze / Google Map (Android Auto / Apple CarPlay) Dual Zone Auto with Rear Aircond Vent			



Dealer stamp

Hyundai-Sime Darby Motors Sdn. Bhd. 199101012079 (222391-P)

